Beiträge zum wissenschaftlichen Dialog aus dem Institut für Arbeitsmarkt- und Berufsforschung

No. 2/2006

# Employment Effects of Centralization in Wage Setting in a Median Voter Model

Johannes Ludsteck

# Employment Effects of Centralization in Wage Setting in a Median Voter Model

Johannes Ludsteck

Auch mit seiner neuen Reihe "IAB-Discussion Paper" will das Forschungsinstitut der Bundesagentur für Arbeit den Dialog mit der externen Wissenschaft intensivieren. Durch die rasche Verbreitung von Forschungsergebnissen über das Internet soll noch vor Drucklegung Kritik angeregt und Qualität gesichert werden.

Also with its new series "IAB Discussion Paper" the research institute of the German Federal Employment Agency wants to intensify dialogue with external science. By the rapid spreading of research results via Internet still before printing criticism shall be stimulated and quality shall be ensured.

# Employment Effects of Centralization in Wage Setting in a Median Voter Model\*

Johannes Ludsteck<sup>†</sup>
Institut für Arbeitsmarkt- und Berufsforschung (IAB)
Regensburger Str. 104
90478 Nürnberg
e-mail johannes.ludsteck@iab.de

March 8, 2006

#### Abstract

Most models on centralization in wage setting rest on the assumption of identical firms. This stands in sharp contrast to informal statements against centralization wich rest on the argument that firms are heterogenous and that equal treatment of firms by unions must therefore be inefficient. We analyse one aspect of this debate in the framework of a median voter model with heterogenous firms but we don't find unique negative employment effects. Explorative investigations of the magnitude of the implied effects show however, that they are noteworthy only if differences between firms are large.

keywords: Bargaining, Centralization, Unemployment, Wages

JEL classification: J510, J520

<sup>\*</sup>This paper was written as part of the research project "Tarifgebundenheit, Lohnbildung und Ausbildungsanreize" within the DFG priority program "Flexibility in Heterogenous Labor Markets". Financial support from the German Science Foundation (DFG) gratefully acknowledged.

<sup>&</sup>lt;sup>†</sup>I would like to thank Ekkehart Schlicht, Lutz Arnold, Joachim Möller, Gesine Stephan and Susanne Koch for helpful comments. Of course, all remaining errors are my own.

### 1 Introduction

This paper examines the employment effects of centralization in wage bargaining for an economy with heterogenous firms. It is custom in the literature on centralization of wage bargaining to assume identical firms or to base models on one representative firm. This custom appears unrealistic and far away from the political debate on wage bargaining which is confined almost exclusively to differences between firms and regions. In a related note we show that firm heterogeneity may generate significant (but ambiguous) employment and welfare effects in a monopoly union model. The result is a straightforward application of 'ancient' results from monopoly theory dating back to Robinson (1933). A weakness of the model is, however, that it rests upon a somewhat ad hoc specification of the union utility function  $U = \sum_{i} u_{i}(w_{i}, n_{i})$ , i.e. the central union utility is the (possibly weighted) sum of individual union (or workforce) utility functions. Here we replace this ad hoc specification by another one: The median voter mechanism. Median voter models rest on the additional assumption of single peakedness of worker utitlity functions and thus are in principle applicable only as long as wages are the only concern of workers.<sup>2</sup> Therefore they are even more restrictive. But this restrictiveness comes together with a microfoundation which allows us to derive somewhat more intuitive conditions for the existence of negative or positive employment effects.

We anticipate that the employment effects are not unique. We are able to state some general properties of utility and production functions which are responsible for the direction of the employment effects, but this is only possible at the cost of realism, i.e. we have to confine the analysis to a very simple setting with two firms (or branches) only. An important shortcoming of the 'general' statements it that they are hardly testable empirically. Therefore the model leaves many questions unanswered.

The plan of the paper is as follows: In the following section we present a general formulation of the model. Then we try to obtain some general statements regarding employment effects of centralization. Since the general statements are rather weak and give us no clue about the magnitude and relative importance of the effects, we illustrate them in some small simulation

<sup>&</sup>lt;sup>1</sup>For a general analysis see Shih, Mai, and Liu (1988). Their results are derived in a goods market monopoly framework but applicable to union bargaining after straightforward relabelling.

<sup>&</sup>lt;sup>2</sup>For an extensive discussion see e.g. Hoel, Moene, and Wallerstein (1993). We will provide a short discussion of the problems involvend in the conclusion.

experiments. We conclude the paper with a short discussion of the central model assumptions.

# 2 A non-Technical Sketch of the Main Driving Forces

Since the details of the model are rather technical and involved we start by presenting the main idea with a graphical illustration. Consider a world with two firms, each with linear inverse labour demand curve w(n). We start with equilibrium  $w_0, n_0$ . What will happen with gross employment if labour demand of firm 1 is shifted downwards by  $\theta$ ? A central union setting the same wage in each firm will generate no employment effect since the decrease of  $n_1$  is exactly offset by the increase of  $n_2$ . As long as we do not obtain a corner solution (labour demand of firm 1 is zero) the value  $\bar{w}$  set by the union does not matter.

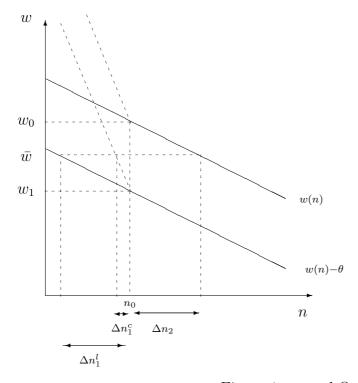


Figure 1:  $\omega_i$  and  $\Omega$ 

To see our centralization effect now imagine that labour demand curves are convex. For simplicity we assume that they are piecewise linear, i.e. that they

are steeper on the left hand side from  $n_0$  (dashed lines). Now the employment loss in firm 1 is considerably lower than the increase in firm 2 for  $w = \bar{w}$ . As can be seen easily from the picture, net employment change may even be negative if the central union does not respond to the shock by lowering the wage. However, there remains a large range of centralised wages with positive net employment changes. In the following rather technical sections we try to determine the wage response of a democratic centralised union. And we find that it is large enough to obtain a positive net employment change. Of course, our results apply also to the opposite case with concave labour demand. Then we obtain negative employment changes.

## 3 The Technical Details of the Model

The framework of our voting model follows Blair and Crawford (1984). Blair and Crawford investigate the conditions for the existence and uniqueness of a voting equilibrium in union worker decisions. To clarify things in the employment and welfare analysis later on, our notation is a little bit more fussy than theirs.

Labour demand of firm i is

$$n_i = \max\{0, \phi_i(w_i) + \theta_i + \xi_i\}$$

with  $\phi_i'(w_i) < 0.3$   $\theta_i$  denotes a random disturbance term which is revealed after bargaining has taken place whereas  $\xi_i$  is known before contracting. Note that the additive form  $\phi_i(w_i) + \theta_i$  implies a shock having no effect on labour demand and technology parameters. Therefore additivenes of shocks is plausible in the short run, since for this period the Leontieff technology is a good approximation to reality. This argument is much weaker for  $\xi$ , since  $\xi$  represents (at least) medium run heterogeneity between firms which has more structure in reality (e.g. represented by differences in production function parameters.)

<sup>&</sup>lt;sup>3</sup>The max operator is introduced here to handle the possibility that  $\theta_i < -\phi_i(w_i) - \xi_i$ . This saves us to restrict the range of  $\theta_i$ . Blair and Crawford are a little bit sloppy here. They omit the max operator and point to the fact that "the assumption of an additive Error can lead to negative labor demand, a situation that is clearly impossible. This specification was chosen largely for expositional convenience." With the max operator the obvious interpretation is that the firm is shut down (i.e. employment of the firm is zero) with strictly positive probability.

The max operator eliminates the possibility that demand could become negative for sufficient small values of  $\theta_i$  and  $\xi_i$ . The interpretation is straightforward: If  $\phi_i(w) < \theta_i + \xi_i$ , the firm closes down. Depending on the Distribution of  $\xi_i$ , there is a positive probability that this happens. At this stage of our analysis we take  $\xi_i$  as given (deterministic).

To employ the median voter theorem for our analysis, we have to check whether the expected utility functions of all workers are single-peaked. To this aim consider the utility maximization problem of a worker with seniority<sup>4</sup> s and von Neuman-Morgenstern expected utility function

$$E[U(w|s)] = u(w)P[n > s] + u(b)P[n < s]$$

with wage w and alternative income level b which is assumed to be exogenous in our simple setting. u(w) is assumed to be twice continuously differentiable with u'(w) > 0 and u''(w) < 0, i.e. workers are risk-averse.<sup>5</sup> Usage of the seniority index s implies that we assume the existence of a unique ordering of all workers (including unemployed ones) prescribing in which order employees are dismissed if labour demand decreases.<sup>6</sup>

After substitution of n we can write the probability that the worker becomes unemployed P(n < s) as  $F_i(s - n_i(w) - \xi_i)$  where  $F_i(.)$  is the cumulative distribution function of  $\theta_i$  (without loss of generality we can set the expectation of  $\theta_i$  to zero<sup>7</sup>). Then a more explicit expression of the expected utility is

$$E[U(w|s)] = u(w)\{1 - F_i(s - \phi(w) - \xi_i)\} + u(b)F_i(s - \phi(w) - \xi_i)$$

with first and second order conditions

$$\frac{\partial}{\partial w} E[U(w|s)] = u'(w)\{1 - F(\bar{\theta}_i)\} + \phi'(w)f(\bar{\theta})\{u(w) - u(b)\} = 0 (1)$$

$$\frac{\partial^2}{\partial w^2} E[U(w|s)] = 2f(\bar{\theta}_i)u'(w)\phi'(w) + (1 - F(\bar{\theta}_i))u''(w) \tag{2}$$

$$\frac{\partial^{2}}{\partial w^{2}} E[U(w|s)] = 2f(\bar{\theta}_{i})u'(w)\phi'(w) + (1 - F(\bar{\theta}_{i}))u''(w) + (u(w) - u(b))\{f(\bar{\theta}_{i})\phi''(w) - f'(\bar{\theta}_{i})\phi'(w)^{2} < 0\}$$

<sup>&</sup>lt;sup>4</sup>We assume that firms rank workers according to seniority tenure). The most recently employed is dismissed first (if labour demand decreases) and so on. Of course, the ranking may be based on other criteria, for example on the reliability of workers or their position in the firm.

<sup>&</sup>lt;sup>5</sup>Note that we deviate here from Blair and Crawford (1984) by removing the index relating to  $u(\cdot)$ . We do this for convenience (since even then the model contains more heterogeneity in the model than we can handle).

<sup>&</sup>lt;sup>6</sup>We use the term 'seniority' in a metaphorical manner, since seniority is not the only criterion commanding dismissal. For unemployed workers it is not applicable at all. However, other properties of workers may substitute seniority, for example productivity differences not reflected by remuneration. For a discussion of the problems associated with a seniority index see Blair and Crawford (1984), Grossman (1983), Burda (1990).

<sup>&</sup>lt;sup>7</sup>This is so because  $n_i$  is shifted by  $\xi$ .

where  $\bar{\theta}_i := s - \phi(w) - \xi_i$ . Blair and Crawford (1984) show (by setting (1) to zero and and straightforward manipulation) that E[U(w|s)] has a unique maximum if the inverse mill's ratio

$$\frac{f_i(\bar{\theta})}{1 - F(\bar{\theta})} \tag{3}$$

is increasing and the expression

$$\frac{-u'(w)}{\phi_i'(w)(u(w) - u(b))}\tag{4}$$

is decreasing in w. We do not try to present an exhausting analysis of the conditions necessary to guarantee single-peakedness of expected utility here but assume here simply that they are met.<sup>8</sup>

By setting the derivative in (1) to zero, we obtain the preferred wage, call it  $\omega(\xi, s)$  of a worker with seniority s as an implicit function of the parameters b,  $\xi_i$  and parameters of the distribution function  $F(\theta)$ . Let us pause here for a moment to derive some results on the derivatives and shape of  $\omega$ . The derivatives  $\partial \omega/\partial s$  and  $\partial \omega/\partial \xi$  are of central interest in our context.  $\partial \omega/\partial s$  is obtained by implicit differentiation

$$\frac{\partial \omega}{\partial s} = -\frac{\partial^2 E[U]/\partial w \partial s}{\partial^2 E[U]/\partial w^2}$$

Since  $\partial^2 E[U]/\partial w^2$  must be negative (by utility maximization), the sign of  $\omega'(s)$  is equal to the sign of the numerator

$$\frac{\partial^2}{\partial w \partial s} E[U(w|s)] = \phi'(w) \{u(w) - u(b)\} f'(\bar{\theta}) - u'(w) f(\bar{\theta})$$

To show that this is negative we substitute  $\phi'(w)$  from (1) to obtain

$$\frac{\partial^2}{\partial w \partial s} E[U(w|s)] = -u'(w) \left\{ \frac{f'(\bar{\theta})}{f(\bar{\theta})} (1 - F(\bar{\theta})) + f(\bar{\theta}) \right\}$$

As noted above, single-peakedness requires the inverse mills ratio (3) to be an increasing function of w. Substitution of this condition, i.e.

$$\frac{d}{dw} \left[ \frac{f(\bar{\theta})}{1 - F(\bar{\theta})} \right] = -\phi'(w) \frac{f(\bar{\theta})^2 - \{1 - F(\bar{\theta})\}f'(\bar{\theta})}{\{1 - F(\bar{\theta})\}^2} > 0$$

$$\Leftrightarrow f(\bar{\theta})^2 - \{1 - F(\bar{\theta})\}f'(\bar{\theta}) > 0$$

 $<sup>^8{\</sup>rm Again}$  we refer to the relevant literature Blair and Crawford (1984), Grossman (1983), Burda (1990).

into the expression in curly braces above gives the (in no respect surprising) result. Since  $\xi$  appears like s inside  $f(\cdot)$  and  $f'(\cdot)$  but with opposite sign,  $d\omega/d\xi>0$  by the same argument. Below we will find that the second derivatives of  $\omega$  play an important role in the evaluation of centralization or decentralization. Their signs are, however, undetermined without further restrictions on f,  $\phi$  and u. This can be shown after tedious manipulations. To keep the text paper readable the details are shifted to the appendix.

We want to use this framework now in order to assess employment and welfare effects of centralization in wage bargaining. For simplicity we consider an economy where firms do not compete for workers, i.e. labour demand functions are independent of each other. Though this is an extreme case applying only when firms are far away from each other and worker mobility is small (or labour is differentiated in some other way, for example qualification) this assumption gathers an essential feature of labour markets: In labour markets with perfect competition the centralization debate<sup>9</sup> were senseless, since the market would force firms to pay equal wages and unions loose the ability to differentiate wages.<sup>10</sup>

In our simple economy central wage setting occurs if all workers in the economy vote for one single wage, whereas local wage setting takes place when only workers in the employment pool (region/branch) of each firm vote for a wage applying to this firm. As will become clear below, the comparison of central and local bargaining outcomes is quite involved for models with more than two firms and general forms of firm heterogeneity. Therefore we confine our analysis to the simplest case with two firms only and additive stochastic heterogeneity. Though this is a serious limitation, it allows us to gather some first insights into the structure of the problems.

# 4 Some Analytic Results

If wages are set locally, we obtain the median wage  $w_i$  in firm  $i \in \{1, 2\}$  simply by setting  $s_i$  to  $q_i/2$  where  $q_i$  is the mass of the employment pool related to firm i:

$$w_i = \omega_i(\xi_i, q_i/2)$$

<sup>&</sup>lt;sup>9</sup>To state it more precisely: the debate referring to firm heterogeneity.

<sup>&</sup>lt;sup>10</sup>The fast growing current literature on thin labour markets backs up this view. See e.g. Bhaskar and To (1999a, 1999b), Bhaskar, Manning, and To (2002), Manning (2002), Lewis (1986).

If the workers in both pools vote for a common wage claim, the median worker index  $\tilde{s}$  is implicitly defined by the equation

$$\omega_1(\xi_1, \tilde{s}) - \omega_2(\xi_2, (q_1 + q_2)/2 - \tilde{s}) = 0.$$

We assume that the pool sizes  $q_1$  and  $q_2$  and the ranges of the heterogeneity parameters  $\xi_i$  are such that  $\tilde{s} \in [0, q_1]$  to eliminate 'degenerate' special cases here (the general case is discussed briefly in the appendix). Figure (4) illustrates the relation between local and central median wages.

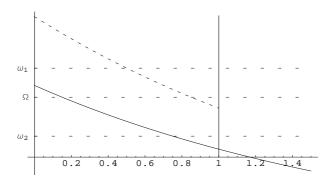


Figure 2:  $\omega_i$  and  $\Omega$ . The total mass of workers in both firms is 1+1=2. In firm 1 and 2 masses of 0.8 and 0.2 have demanded wages above  $\Omega$ 

Note that our definition of  $\omega$  implies that *all* workers in the catchment area of a firm, employed *and* unemployed union members vote for the wage. Though this assumption may be not realistic in some cases, it can be shown, that it does not lead to qualitative changes of the main results.<sup>11</sup> The meaning of  $s_2 = (q_1+q_2)/2-s_1$  becomes clear if we write it in the form  $s_1+s_2 = (q_1+q_2)/2$  which is simply the generalization of  $s_1 + s_2 = 1/2$  for  $q_1, q_2 \neq 0$ .

The common wage, call it  $\Omega$  depends (through  $\tilde{s}$ ) on all  $\xi_i$  and  $q_i$ . We write down the definition here, since it will play a central role in the following

<sup>&</sup>lt;sup>11</sup>Lindblom (1949) initiated the so-called 'Ceshire Cat' discussion with the hypothesis, that unions have a natural tendency to shrink if unemployed workers leave the union or have no voting rights. This occurs since the least senior workers with preferences for lower wages become unemployed first and the remaining ones will generate additional unemployment in the next bargain by raising wages. This process continues until the union looses bargaining power because of small membership. Blair and Crawford (1984) (c.f. also Farber, 1986) clear this point by arguing that this problem vanishes if union members account for it in an intertemporal utility maximization procedure. Burda (1990) shows the validity of the argument (at least in many realistic situations) in an intertemporal formal model.

sections.

$$\Omega(\xi_1, \xi_2, q_1, q_2) := \omega_1(\xi_1, \tilde{s}(\xi_1, \xi_2, q_1, q_2)).$$

As will be explained below, a general analysis of employment effects of centralization (going without restrictions on the functions  $\omega_i$  and the  $q_i$ ) is quite involved. But we obtain intuitive first results already from a special case where the  $\xi_i$  are the only source of heterogeneity, i.e. production function parameters are equal and employment pools have equal size  $(q_1 := q_2 := 1^{12})$ . Our strategy is simple: We start from a situation where outcomes in central and local bargaining are identical in our setting and generate a 'perturbation' by changing one parameter (here: the stochastic shock  $\xi_1$ ). Then we can use calculus to analyze differences between employment in local and central wage setting. Let

$$\eta_l = \phi(\omega(\xi_1, 1/2)) + \xi_1 + \theta_1 + \phi(\omega(\xi_2, 1/2)) + \xi_2 + \theta_2$$

denote gross employment in a local and

$$\eta_c = \phi(\Omega(\xi_1, \xi_2)) + \xi_1 + \theta_1 + \phi(\Omega(\xi_1, \xi_2)) + \xi_2 + \theta_2$$

in a central wage setting environment. Note that  $\phi$  and  $\omega$  are not indexed any more, and that we have set  $q_1 := q_2 := 1$  implying that the  $\xi_i$  are the only remaining source of heterogeneity.

To compute the expected employment levels observe that (in general)

$$E[n|\xi] = \int_{-\infty}^{\infty} \max\{0, z(\xi) + \theta\} dF(\theta) = \int_{-z(\xi)}^{\infty} (z(\xi) + \theta) dF(\theta)$$
$$= z(\xi)\{1 - F(-z(\xi))\} + \int_{-z(\xi)}^{\infty} \theta dF(\theta)$$
$$= \{1 - F(-z(\xi))\} \{z(\xi) + E[\theta|\theta > -z(\xi)]\}$$

with shorthand  $z(\xi) := \phi(\omega(\xi)) + \xi$ . The expression in the last line has an obvious interpretation. The first term in curly braces represents simply the probability that employment is positive and the second one is the expected employment, given employment is positive.

<sup>&</sup>lt;sup>12</sup>Since s is a (continuous) index, we can set the  $q_i$  to unity without loss of generality

The corresponding expected employment levels for local and central employment are then

$$E[\eta_{l}|\xi_{1},\xi_{2}] = \sum_{i\in\{1,2\}} \left\{ z(\xi_{i})\{1 - F(-z(\xi_{i}))\} + \int_{-z(\xi_{i})}^{\infty} \theta \, dF(\theta) \right\}$$

$$E[\eta_{c}|\xi_{1},\xi_{2}] = \sum_{i\in\{1,2\}} \left\{ z_{i}(\xi_{1},\xi_{2})\{1 - F(-z_{i}(\xi_{1},\xi_{2}))\} + \int_{-z_{i}(\xi_{1},\xi_{2})}^{\infty} \theta \, dF(\theta) \right\}$$

where  $z_i(\xi_1, \xi_2) := \phi(\Omega(\xi_1, \xi_2)) + \xi_i$ . We evaluate the expected employment difference  $E[\eta_c|\xi_1, \xi_2] - E[\eta_l|\xi_1, \xi_2]$  by means of a Taylor series approximation starting from a situation where  $\xi_1^0 = \xi_2^0 =: \xi_0$ . If (as assumed here) the  $\xi_i$  are the only source of heterogeneity,  $E[\eta_c] = E[\eta_l]$  in this situation. Since the situation is symmetric  $(q_1 = q_2)$ , it suffices to consider an increase in  $\xi_1$  when holding  $\xi_2$  constant. With local wage setting, only expected employment in firm 1 changes. Then

$$\left. \frac{\partial E[\eta_l]}{\partial \xi_1} \right|_{\xi_i = \xi_0} = \left\{ 1 + \phi'(w_0) \left. \frac{\partial \omega(\xi)}{\partial \xi} \right|_{\xi_i = \xi_0} \right\} \left\{ 1 - F(-\phi(w_0) - \xi_0) \right\}$$

where  $w_0 = \omega(\xi_0, 1/2)$ . Henceforth we will drop the second argument of  $\omega()$  for notational convenience if this does not lead to confusion. For central wage setting, wages in both firms increase, but the increase is smaller. We obtain

$$\frac{\partial E[\eta_c]}{\partial \xi_1}\bigg|_{\xi_i = \xi_0} = \left\{ 1 + 2\phi'(w_0) \left. \frac{d\Omega(\xi_1, \xi_2)}{d\xi_1} \right|_{\xi_i = \xi_0} \right\} \left\{ 1 - F(-\phi(w_0) - \xi_0) \right\}$$

The expressions in large curly braces give the increase in employment, given employment is positive. They split into the direct effect 1 and the indirect effects  $\phi' d\omega/d\xi_1$ . The factor  $1 - F(\cdot)$  accounts for the fact that a marginal increase of  $\xi_1$  has effects only if employment is positive, i.e. if  $\theta > -\phi(w_0) - \xi_0$ .

Comparison of the both expressions reveals that central wages generate higher (equal/lower) employment than local ones if

$$\left. \frac{\partial \omega(\xi)}{\partial \xi} \right|_{\xi=\xi_0} \stackrel{\leq}{=} 2 \left. \frac{d\Omega(\xi_1, \xi_2)}{d\xi_1} \right|_{\xi_i=\xi_0} \tag{5}$$

The interpretation of this condition is straightforward. With local wage setting, only the wage of firm 1 is affected by rise of  $\xi_1$ , whereas with central

wage setting, both firms face the same (but lower) wage increase. We will show below that (5) is met with equality. At a glance one would conclude from this that no centralization effects exist. A closer look, however, reveals that this result were valid only if  $\phi(\cdot)$  and  $\omega(\cdot)$  were linear functions (since we applied a first order Taylor series expansion until now) and marginal changes only. Thus the effects must be of second order. In reality, the difference  $\xi_1 - \xi_2$  may be large, destroying the validity of first order approximations.<sup>13</sup>

Before we proceed with the straightforward but tedious computations, let us pause for a moment to get some intutition for the issues involved. First consider the median wage. If  $\omega$  is linear in s, the definition of the median wage (4) tells us that (after an increase of  $\xi_1$ ) the change of  $\omega(\xi_1, \xi_2)$  is exatly one half of the change in  $\omega(\xi_1)$ . If  $\phi$  is linear too, it is clear that centralization has no employment effects. However, if  $\phi$  is convex, centralization must have negative employment effects, since then a wage increase of dw in one firm leads to a smaller employment reduction than the sum of employment reductions from wage increases dw/2 in two firms. However, since  $\omega(\cdot)$  and  $\tilde{s}(\cdot)$  are nonlinear functions too, the median wage increase possibly is smaller than 1/2 of the local wage increase in firm 1. This may overcompensate the labour demand function effect. However, things are a little bit more complicated, since changes of  $\xi_1$  affects also the truncation (represented by the factor  $1 - F(\cdot)$ ).

To show formally that first order effects vanish, we compute  $d\Omega(\xi_1, \xi_2)/d\xi_1$ . After substitution of  $\Omega(\xi_1, \xi_2) \equiv \omega(\xi_1, \tilde{s}(\xi_1, \xi_2))$  we have

$$\frac{d\Omega(\xi_1, \xi_2)}{d\xi_1} = \frac{\partial \omega}{\partial \xi} + \frac{\partial \omega}{\partial \tilde{s}} \frac{d\tilde{s}}{d\xi_1}$$
 (6)

 $d\tilde{s}/d\xi_1$  is obtained by implicit differentiation of (4)

$$\frac{d\tilde{s}}{d\xi_1} = -\frac{\frac{\partial \omega(\xi_1, s)}{\partial \xi_1}}{\frac{\partial \omega(\xi_1, s)}{\partial s} + \frac{\partial \omega(\xi_2, 1 - s)}{\partial s}} > 0 \tag{7}$$

For s = 1 - s and  $\xi_1 = \xi_2 =: \xi^0$  this simplifies to

$$\frac{d\tilde{s}}{d\xi_1} = -\frac{\frac{\partial \omega(\xi, s)}{\partial \xi}}{2\frac{\partial \omega(\xi, s)}{\partial s}} \tag{8}$$

<sup>&</sup>lt;sup>13</sup>The Existence of second order effects only does not mean that they must be small or ignorable. They are small only at the margin and grow with order proportional to  $(\xi_1 - \xi_2)^2$ .

After substitution of (6) and (8) into (5) we see that it is an equality.

Now let us investigate the second order derivatives. We have

$$\frac{\partial^{2} E[\eta_{l}]}{\partial \xi_{1}^{2}} \bigg|_{\xi_{i}=\xi_{0}} = (1 + \omega_{\xi} \phi')^{2} f + (1 - F) \left\{ \phi' \omega_{\xi\xi} + \omega_{\xi_{1}}^{2} \phi'' \right\}$$

$$\frac{\partial^{2} E[\eta_{c}]}{\partial \xi^{2}} \bigg|_{\xi_{i}=\xi_{0}} = \left\{ 1 + 2 \phi' \Omega_{(\xi_{1})} (1 + \phi' \Omega_{(\xi_{1})}) \right\} f$$

$$+ 2 (1 - F) \left\{ \phi'' \Omega_{(\xi_{1})}^{2} + \phi' \Omega_{(\xi_{1}\xi_{1})} \right\}$$
(10)

where we have dropped all arguments of the functions for notational convenience. Note that whereas  $\omega_h, \omega_{hh}$  denote the first and second *partial* derivatives of  $\omega$  with respect to h,  $\Omega_{(h)}, \Omega_{(h,h)}$  denote the first and second *total* derivatives of  $\Omega$  with respect to h.

Before we proceed with our investigations let us again pause a moment to interpret the second order derivatives. The terms multiplied by (1-F) represent the change of the derivative of employment, given positive employment (in the sense that  $\phi(w) + \xi + \theta > 0$ ). The other terms account for the change of the truncation limit P(employment > 0) due to a shift of  $\xi_1$ .<sup>14</sup>

After substituion of  $\Omega_{(\xi_1)} = \omega_{\xi}/2$  the difference of the second derivatives has the form

$$\frac{\partial^2 E[\eta_c]}{\partial \xi_1^2} - \frac{\partial^2 E[\eta_l]}{\partial \xi_1^2} = (1 - F) \phi' \left\{ 2 \Omega_{(\xi_1 \xi_1)} - \omega_{\xi \xi} - \frac{\omega_{\xi}^2 \phi''}{2\phi'} \right\} - f \omega_{\xi} \phi' \left( 1 + \omega_{\xi} \phi' / 2 \right) \tag{11}$$

Implying that centralization leads to higher employment if

$$(1 - f) \left\{ 2 \Omega_{(\xi_1 \xi_1)} - \omega_{\xi \xi} - \frac{\omega_{\xi}^2 \phi''}{2 \phi'} \right\} < f \omega_{\xi} \left( 1 + \omega_{\xi} \phi' / 2 \right)$$
 (12)

This expression shows that the effects of  $\xi$  on 'uncensored' employment possibly are contrary to the effects on truncation (represented by the right hand side term). Still is not very handy. It will turn out that no clear and unambiguous result can be derived. But we can exploit the formulas, a) to learn

<sup>&</sup>lt;sup>14</sup>A change of  $\xi$  causes  $P(n_1 > 0)$  to increase by  $(1 + \omega_{\xi} \phi') f$  for local wage setting. Consequently the term  $(1 + \omega_{\xi} \phi')^2 f$  represents the expected change of the derivative due to the effect on truncation. With central wages, different reactions of employment in firm 1 and 2 complicate the situation a little bit. The change in P(n > 0) is  $f(1 + \phi'\Omega_{(\xi_1)})$  for firm 1 and  $f \phi'\Omega_{(\xi_1)}$  for firm 2.

something about the model properties favouring local or central wages and b) to provide more accessible results for special cases.

As a first special case suppose that truncation (of the distribution of employment) does not occur in the model<sup>15</sup>. Then the condition above reduces to  $2\Omega_{(\xi_1\xi_1)} - \omega_{\xi\xi} - \omega_{\xi}^2 \phi''/(2\phi')$ . If we insert

$$\Omega_{(\xi_1 \xi_1)} \equiv \frac{d^2 \Omega(\xi_1, \xi_2)}{d\xi_1^2} \equiv \frac{\partial^2 \omega}{\partial \xi_1^2} + \left\{ 2 \frac{\partial^2 \omega}{\partial \xi \partial s} + \frac{\partial 2\omega}{\partial s^2} \right\} \frac{\partial \tilde{s}}{\partial \xi} + \frac{\partial \omega}{\partial s} \frac{\partial^2 \tilde{s}}{\partial \xi_1^2}$$
(13)

and  $\omega_s = -\omega_x$  (from equation 18) and assume labour demand to be linear  $(\phi'' \equiv 0)$ , then this expression reduces to

$$\omega_s(\omega_{ss} - 3\,\omega_{\xi s}) < 0.$$

Substitution from (18) shows that this is met for convex wage setting functions, i.e.  $\omega_{ss} > 0$ . However, the calculations above have shown that  $\omega_{ss}$  is a rather complex expression and that a simple relation between  $\omega$  and the properties of  $(u,\phi,F)$  does not exist. The expression in curly braces in (12) also shows that convexity of the labour demand function is unambiguously in favour of local wages.

Now let us inspect the more general case where truncation occurs. Then the truncation term works in favour of central wage setting if

$$f\,\omega_{\xi}\phi'\,(1+\omega_{\xi}\phi'/2)<0$$

or  $\omega_{\xi}\phi' < -2$ . In the case of linear labour demand it is met if

$$\epsilon_1 > \frac{2(g u'' - 2 u' \phi' \epsilon_2)(g u'' - u' \phi' \epsilon_2)}{g(u' \phi')^2}$$

where g := 1 - F and  $\epsilon_1 > 0$  and  $\epsilon_2 > 0$  are shorthands for the expression (3) and the negative of expression (4) respectively. This reduces to  $\epsilon_1 > 4\epsilon_2^2/g$  if workers are expected earnings maximizers (i.e. u' = 1 and u'' = 0). After backsubstitution from (16) this reads

$$f' < -3f^2/g$$

meaning that  $\bar{\theta} = s - \phi - \xi$  must be located where f is decreasing.

 $<sup>^{15}\</sup>mathrm{Of}$  course, this implies restrictions on F,~u and  $\phi.$  We do not try to state them formally.

Probably it would be possible to squeeze some further results out of the model. But we have good reasons to doubt that they would be worth the effort, since we deal with the simplest version of the model and even here the dependence of employment effects on properties of  $u, \phi$ , and F is intransparent. Furthermore our results are valid only at the margin, i.e for small differences  $\xi_1 - \xi_2$ . Therefore we summarize the most important results here and proceed by illustrating the effects in two parametric numerical examples.

As we noted already, if the wage claim function  $\omega$  is convex in s,  $2\Omega_{(\xi_1,\xi_1)} < w_{\xi\xi}$ . This makes the left hand side of (12) small and is consequently in favour of central wage setting. The direct consequence of convexity of  $\omega$  is that the reaction of the central wage to a demand shock  $\xi$  in one firm is *less* than half of the reaction of a local wage in one firm (hit by the shock).

The more moderate increase of central wages must overcompensate at least the adverse effect (represented by  $\omega_{\xi}^2 \phi''/(2\phi')$ ) steming from convexity of labour demand function. Convexity simply means that (other things equal) a wage increase of two units in one firm reduces employment less than one-unit increases in two (identical) firms.

Finally truncation of the distribution of labour demand (represented by the right hand side of (12) generates a third effect on relative employment. It's sign is ambiguous, however and we see – again from inspection of (12) – that it is negligible if unemployment risks of the median worker are low, since then employment probability g is high and f small.

This seems to be all we can say about the model at a general level. Since it seems hardly possible to consider less restrictive scenarios (e.g. heterogeneity with respect to q or production function parameters) and the analytical results tell us less about the magnitude or relative importance of the effects, we amend our small investigation by a short numerical illustration.

## 5 Some Numerical Illustrations

Here we evaluate centralization effects using a parameterized model. This allows us to relax some of the restrictions applied above. We confine our analysis to the special case of two firms but relax the assumption  $q_1 = q_2$  and consider more general form of heterogeneity of labour demand.

We use the constant relative risk aversion utility function

$$u(w) = w^{\beta}$$

and a CES production function with fixed capital stock (normalized to unity)

$$h(n) = \lambda \{ (\alpha n)^{\rho} + 1 \}^{1/\rho}$$

and labour demand function

$$\phi(w) = \frac{1}{\alpha \left\{ \left( \frac{w}{\alpha \lambda} \right)^{\rho/(1-\rho)} - 1 \right\}^{1/\rho}}$$

 $\lambda$  can be interpreted as total factor productivity or demand shift indicator.  $\theta$  is assumed to be distributed according to a Weibull distribution with CDF  $F(\theta; a, b) = 1 - \exp(-(\theta/b)^a)$ . The Weibull distribution is used because of its flexible functional form (with two parameters only) and its simple and closed form CDF representation. Furthermore the Mill's ratio has the simple form  $x^{a-1}a/b^a$  and is increasing (as required for single-peakedness) for a > 1. Its support is  $[0, \infty)$ , but we can produce negative shocks to the labour demand by rescaling  $\xi$ . The model is solved by numerical optimization and root search procedures. The following figures compile results of four simulations.

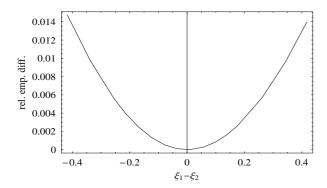


Figure 3: relative employment effect of a change in  $\xi$ 

All graphs are obtained by varying one parameter, while holding all other constant. The standard parameter values are

<sup>&</sup>lt;sup>16</sup>In some cases the Newton root search algorithm failed to find the correct solution to (4). Therefore we reformulated the root search problem as a (degenerate) minimization problem and used a robust global minimization algorithm to solve it. We followed this strategy mainly for convenience reasons, since our symbolic mathematics Package (Mathematica) provides convenient and robust global minimization routines.

and relative employment difference  $((E[n_c]-E[n_l])/E[\eta_l])$  is defined such that a positive value implies higher employment with central wage setting. In the first simulation we vary  $\xi$  holding all other parameters constant. To interpret the magnitude of the effect correctly, note that the maximum difference of  $\xi$  is equal to central employment for  $\xi_1 - \xi_2 = 0$ . Since this is a rather large difference, the graph shows that significant employment effects (maximum is about 1.5 percent here) occur only if firm size differences are large. However, the scenario appears not unrealistic, since the relative difference of wages at the extreme points is about 6.5 percent. This is rather moderate compared to maximum firm size wage effects of more than 20 percent reported in the empirical literature (c.f. Oi & Idson, 1986 for a survey or Wagner, 1991 for Germany).

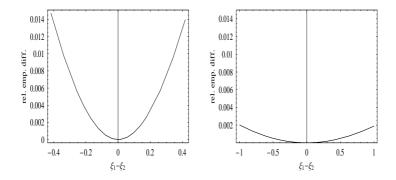


Figure 4: Comparison of nonlinear and (almost) linear case (obtained by setting b := 3)

Figure 4 shows that centralization effects vanish if  $\omega$  approaches a linear function. The right hand side graph was obtained by setting the distribution function parameter b := 3 such that  $\omega(\cdot)$  becomes (almost) linear.

Figure 5 relates to the case of risk neutral workers. It shows that the centralization effect diminishes, but a maximum effect of about 1 percent remains.

Figure 6 shows that the effects increase ceteris paribus to about 2.5 percent if the catchment areas (and thus unemployment rates in the areas) of firms differ. In the simulation  $q_2$  was set to 1.5, i.e. catchment area is 50 percent larger in firm 1. The effects are not symmetric with respect to the difference  $\xi_1 - \xi_2$ , and it matters whether firm 2 or firm 2 is affected by the change if  $\xi$ . As can be seen in the figure, the effect becomes even negative for certain values of  $\xi$  but the magnitude is small. Figure 7 contains an example for negative centralization effects. They occur if the labour productivity

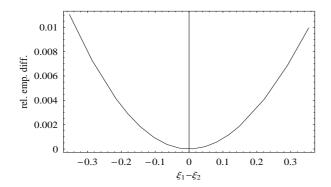


Figure 5: Relative employment effects in the case of risk neutral workers  $(\beta = 1)$ 

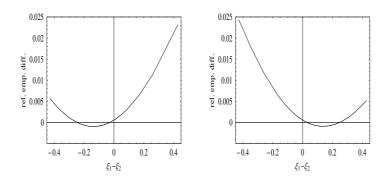


Figure 6: Differences in catchment area sizes  $(q_2 = 1.5)$ .  $\xi_1$  varies in the left hand side and  $\xi_2$  varies in the right hand side.

parameter  $\alpha$  varies between firms. These effects are of considerable size for a negative difference  $\alpha_1 - \alpha_2 = -0.15$ .<sup>17</sup>

The last figure illustrates the positive but small effects of a change in the total factor productivity parameter  $\lambda$ .

To sum up, we find positive as well as negative employment effects. However, considering the simple structure of the model, it appears less promising to 'estimate' the model empirically.

<sup>&</sup>lt;sup>17</sup>We have to note that the computations become unstable for larger differences of  $\alpha$ .

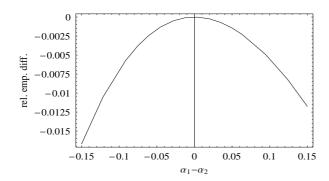


Figure 7: Employment effects associated with a change of  $\alpha$ .

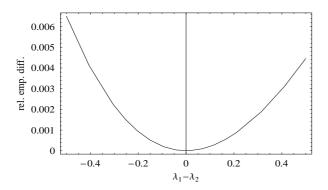


Figure 8: Employment effects associated with a change in  $\lambda$ .

#### A Qualification

The probably most severe shortcoming of our model is the restriction to the case of two firms only. Since the generalization of the model with respect to the number of firms promises to be complicated and tedious, we are content with some speculations here. If a large number of firms in our economy is homogenous (with respect to labour demand characteristics) and only a few firms deviate, the relative importance of the deviating firms in wage setting and employment becomes small and we expect that centralization effects are negligible. Even in an economy with heterogenous firms, the effects shrink if we have a continuum of firm sizes. Consequently our results tend to overestimate the real effects.

# 6 An even Simpler Version of the Model with a Closed Form Solution

By putting additional constraints on the production function we can construct a version of the model with a closed form solution. Though is is even less realistic than the model above, its results can be verified directly (i.e. without use of an intransparent numerical simulations). Again we employ a constant relative risk aversion (CRRA) utility function

$$u(W) = W^{\beta}$$

and a Cobb-Douglas type production function  $g(N) = \gamma N^{\alpha}$  with labour demand function

$$\phi(W) = \left(\frac{W}{\alpha \gamma}\right)^{1/(\alpha - 1)}$$
 or  $\ln[\phi(w)] = \psi - \eta w$ 

where  $\psi = \ln(\alpha \gamma)/(\alpha - 1)$  and  $\eta = 1/(1 - \alpha)$ . In order to obtain model with a closed form solution we have to make some further restrictions and normalizations. We set b := 0 (to eliminate the alternative income term) and choose a multiplicative exponential specification for the terms  $\xi$  and  $\theta$ . Then E[U] has the form

$$E[U(W|S)] = W^{\beta} P[S \le \phi(w) e^{\xi} e^{\theta}]$$
  
=  $W^{\beta} \{ 1 - P[s > \ln(\phi(W)) + \xi + \theta] \}$  (14)

where lower case letters denote logs of the corresponding (latin) capital letters. After further manipulation we arrive at

$$\ln E[U(w|s)] = \beta w + \ln \left[1 - F(s + \eta w - \psi - \xi)\right]$$
 (15)

where  $F(\cdot)$  is the CDF of  $\theta$ . If  $\theta$  has a uniform distribution in the range [0; 1],  $f(\theta) = 1$  and  $F(\theta) = \theta$  and the (log) worker utility function has the simple form

$$\ln(E[U|s, w, \xi)) = \beta w + \ln\left[s - \xi - \frac{w}{1 - \alpha} + \frac{\ln(\alpha \gamma)}{1 - \alpha}\right]$$

Solving the worker's utility maximization problem gives

$$\omega(s,\xi) = (s-\xi)(1-\alpha) - 1/\beta + \ln(\alpha\gamma)$$

 $\Omega(\xi_1, \xi_2)$  now has a closed form representation.

### 6.1 Effects of Changes in $\xi$

If firms and workers are identical with respect to all parameter values expcept  $\xi$ ,  $\tilde{s}$  has the form

$$\tilde{s} = (q_1 + q_2)/4 + (\xi_1 - \xi_2)/2$$

and the median wage is

$$\Omega = \ln(\alpha \gamma) - 1/\beta + (1 - \alpha) \{ (q_1 + q_2)/2 - (\xi_1 + \xi_2) \}/2$$

After setting  $q_1 = q_2$  and some further straightforward manipulations we can write the expected employment difference between central and local wage setting as

$$E[\eta_c] - E[\eta_l] = (e - 1) e^{\frac{2 - \beta(\alpha - 1)}{2\beta(\alpha - 1)}} \left\{ e^{\frac{-\xi_1}{2} - \frac{\xi_2}{2}} \left( e^{\xi_1} + e^{\xi_2} \right) - 2 \right\}$$

This expression is positive if the expression in curly braces is. It is easy to show that it is zero iff  $\xi_1 = \xi_2$  and strictly positive otherwise. Note that only the magnitude but not the sign does depend on  $\alpha$  and  $\beta$ .  $\alpha$  and  $\beta$  have *cet. par.* a negative and positive effect on its magnitude<sup>18</sup> However, figure 9 shows, that the effects are ignorably small. The figure is obtained by holding  $\xi_2 = 0.5$  constant and varying  $\xi_1$  in the interval [0.4; 0.6] (note that the relative change of  $\xi_1$  is large, since the central employment level is about 0.1 in our example). In the general case with differing worker pool sizes  $(q_1 \neq q_2)$ , it can be shown that the effect of centralization on employment is ambiguous.

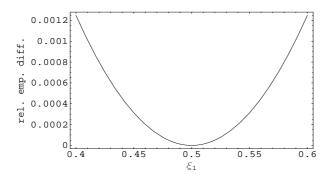


Figure 9: Relative employment effects of a change in  $\xi$ 

<sup>&</sup>lt;sup>18</sup>The derivatives of the exponent with respect to  $\alpha$  and  $\beta$  are  $\frac{-1}{(a-1)^2 b}$  and  $\frac{1}{b^2 (1-a)}$ .

### 6.2 Effects of Changes in $\gamma$

Now consider the impact of variability in  $\gamma$  on employment. With  $\xi_i := 0$  the general solution is

$$\tilde{s} = -\frac{-\ln(\alpha_1 \, \gamma_1) + \ln(\alpha_2 \, \gamma_2) + \frac{1}{2} \left(q_1 + q_2\right) - \frac{1}{2} \left(q_1 + q_2\right) \alpha_2 + \frac{1}{\beta_1} - \frac{1}{\beta_2}}{\alpha_1 + \alpha_2 - 2}$$

with further parameter equality restrictions (including  $q_1 = q_2 = 1$ ) we obtain

$$\tilde{s} = \frac{\alpha - 1 + \ln(\gamma_1) - \ln(\gamma_2)}{2(\alpha - 1)}$$

After further manipulations we obtain an algebraic expression for the employment difference

$$\sqrt{e} (e-1) e^{\frac{1}{\beta(\alpha-1)}} (\gamma_1 \gamma_2)^{\frac{1}{2(1-\alpha)}} \left\{ \gamma_1^{\frac{1}{2(\alpha-1)}} - \gamma_2^{\frac{1}{2(\alpha-1)}} \right\}^2.$$

Again it is immediately clear that employment differences are positive for all  $\gamma_2 \neq \gamma_1$  and zero otherwise. However, the implied effects are considerably large as figure 10 shows. It is generated by varying  $\gamma_2$  in the interval [0.7, 1.0] holding  $\gamma_1 = 1.0$  constant.

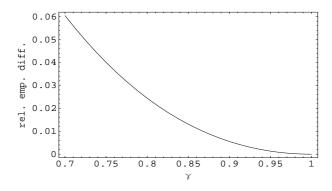


Figure 10: Relative employment effects of a change in  $\gamma$ 

## 7 Conclusion

In our stylized median voter model we found ambiguous employment effects of centralization in wage setting. Considering the information requirements of the model it seems to be at least difficult (and probably impossible) to predict the effects on the base of available empirical data and parameters. However, simple reasoning suggests that the effects found here shrink and may become negligible if the number of firm increases.

The most legitimate criticism of our model is its shortcoming of realism. Therefore we should conclude with a thorough discussion of its central assumptions. Before we do this, we once more note that the the aim of the model is not to derive guidelines for politicians, unions and firms, but to show that employment effects of institutional changes in wage setting may be driven by combinations of parameters making it extremely difficult to predict the direction of changes.

First, our model shares a crucial shortcoming with most other investigations of centralization. It takes the degree of centralization as given and does not explain why unions (and employers) choose the one or the other bargaining regime. Many papers find that centralized wage setting internalizes externalities and therefore should be efficient (at least if the considered externalities were the only issue in bargaining), but they don't explain why wage setting remains local in many countries even if unions and employers were free to centralize. Most authors will respond to this critique with the custom argument that economic models isolate some certain aspects of reality and ignore all other in order to simplify things and that some of the ignored aspects (for example firm heterogeneity or instituional costs) may be responsible for the observed stability. This view assumes tacitly that the these aspects are neutral with respect to employment – a rather heroic assumption.

We note that the degree of centralization could in principle be endogenized in our framework, with a clear and simple answer: In the special case of two firms it is clear that wages would be set locally if  $\theta$  were the only stochastic parameter, since the work force of a firm will allways prefer its own local median to an aggregated one (by definition). If other parameters are stochastic, at least in the medium and long run (for example  $\xi$  labour demand parameters), then central wages are possible with risk averse workers, since the central wage is less volatile than local ones. However, this result is not likely, since firm heterogeneity appears to be a phenomenon with high persistence.

Thus uncertainty alone cannot explain the existence and stability of central wage setting regimes and we have to look for other arguments. The best candidates to fill this gap are bargaining costs, institutional barriers or deviations from the standard utility independence assumptions. Fixed bargaining costs have the 'advantage' that they can be introduced into the model with-

out any other adaptions. However, we fear that other institutional issues and deviations from standard utility theory are more important. But it is more difficult to tackle them in a formal model. Furthermore one then has to accept that the results may be driven by arbitrary assumptions since it is hard to find clear evidence on the importance of such factors (e.g. framing, fairness and adherence to norms, cf. Fehr and Schmidt (2000) for a survey).

Finally, the median voter mechanism relies on single-peakedness of utility functions. As is now well known from the literature on social welfare and voting equilibria, a unique voting equilibrium may not exist at all if workers vote on different variables (e.g. wages and working time) simultaneously. Even if this 'curse of dimensionality problem' were neglectible, we had to exclude any other institutional imperfections (e.g. manipulation of workers by union leaders) in order to put the median voter results on save grounds.

## References

- Bhaskar, V, Manning, Alan, & To, Ted (2002). Oligopsony and Monopsonistic Competition in Labour Markets. *Journal of Economic Perspectives*, 16(2), 155–174.
- Bhaskar, V, & To, Ted (1999a). Minimum Wages for Ronald McDonald Monopsonies: A Theory of Monopsonistic Competition. *Economic Journal*, 109, 190–203.
- Bhaskar, V, & To, Ted (1999b). Oligopsony and the Distribution of Wages (Discussion Paper). University of Essex.
- Blair, Douglas, & Crawford, David (1984). Labor Union Objectives and Collective Bargaining. Quarterly Journal of Economics, 99(3), 547–66.
- Burda, Michael (1990). Membership, Seniority and Wage-setting in Democratic Labour Unions. *Economica*, 57, 455–466.
- Farber, Henry (1986). The analysis of union behavour. In Ashenfelter Orley & Layard Richard (Eds.), *Handbook of labor economics* (Vol. 3, pp. 1039–89). New York: North Holland.
- Fehr, Ernst, & Schmidt, Klaus (2000). Fairness, Incentives, and Contractual Choices. European Economic Review, 44(4-6), 1057–68.

- Grossman, Gene (1983). Union Wages, Temporary Layoffs, and Seniority. American Economic Review, 73(3), 277–90.
- Hoel, Michael, Moene, Karl, & Wallerstein, Michael (1993). Bargaining Structure and Economic Performance. In Flanagan Robert, Moene Karl, & Wallerstein Michael (Eds.), *Trade Union Behaviour, Pay-Bargaining, and Economic Performance* (pp. 6–62). Oxford: Clarendon Press.
- Lewis, H. Gregg (1986). Union Relative Wage Effects. In Ashenfelter Orley & Layard Richard (Eds.), *Handbook of Labor Economics* (Vol. II, first ed., pp. 1139–1181). Amsterdam: Elsevier Publishers.
- Lindblom, Charles (1949). *Unions and Capitalism*. New Haven: Yale University Press.
- Manning, Alan (2002). The Real Thin Theory: Monopsony in Modern Labour Markets (Paper prepared for Adam Smith Lecture, EALE Conference, Paris, September 2002). London School of Economics.
- Oi, Walter, & Idson, Todd (1986). Firm Size and Wages. In Ashenfelter Orley & Layard Richard (Eds.), *Handbook of Labor Economics* (Vol. 3, first ed., pp. 2165–2214). Amsterdam: Elsevier Publishers.
- Robinson, Joan (1933). The Economics of Imperfect Competition (first ed.). London: Macmillan.
- Shih, Jun, Mai, Chao, & Liu, Jung (1988). A General Analysis of the Output Effect under Third-Degree Price Discrimination. *Economic Journal*, 98(389), 149–58.
- Wagner, Joachim (1991). Sektorlohndifferentiale in der BRD. Jahrbuch für Sozialwissenschaft, 42, 70–102.

# Signs of the Second Order Derivatives of $\omega$

The following derivation shows that signs of the second order derivatives of  $\omega$  are undetermined without further restrictions on f,  $\phi$  and u. We substitute the following restrictions from the first order condition (1) and the single-peakedness conditions (3) and (4) into  $d^2\omega/ds^2$ 

$$u(w) - u(b) = -\frac{g}{f} \frac{u'}{\phi'}$$

$$f' = f^2/g - \epsilon_1$$

$$f = \frac{g}{\phi'} \underbrace{\left\{ \frac{\phi''}{\phi'} - \frac{u''}{u'} \right\}}_{=:k} + \epsilon_2$$
(16)

with shorthand g := 1 - F and  $\epsilon_1 > 0$  and  $\epsilon_2 > 0$  are shorthands for the expression (3) and the negative of expression (4) respectively. After tedious manipulations we end up with the lengthy expression

$$\frac{\partial^{2}\omega}{\partial s^{2}} = \frac{u'\phi'^{3}}{D} \left\{ (\epsilon_{2} + g \, k/\phi')^{4} \, \phi' \, u'' \right.$$

$$+ g \, (\epsilon_{2} + g \, k/\phi')^{2} \, \phi' \, \left\{ u'\phi' \, f'' + 2 \, \left( (\epsilon_{2} + g \, k/\phi')^{2} / g - \epsilon_{1} \right) \, u'' \right\}$$

$$+ \frac{u' \, \left( (g \, k + \epsilon_{2} \, \phi')^{2} - g \, \epsilon_{1} \, \phi'^{2} \right)^{2} \, \phi''}{\phi'^{4}} - g \, (\epsilon_{2} + g \, k/\phi') \times$$

$$\left\{ u' \, \left( \epsilon_{1} - (\epsilon_{2} + g \, k/\phi')^{2} / g \right)^{2} \phi'^{2} - g \phi' f'' u'' + g u' f'' \phi'' \right\} \right\} \tag{17}$$

where

$$D = \left\{ g \, \epsilon_1 \, u' \, {\phi'}^3 - (g \, k + \epsilon_2 \, \phi') \, \left\{ 3 \, \epsilon_2 \, u' \, {\phi'}^2 + g \, \left( 3 \, k \, u' \, \phi' + \phi' \, u'' - u' \, \phi'' \right) \, \right\} \right\}^2$$

whose sign is not determined without further restrictions on f,  $\phi$  and u. Consequently the sign of  $\partial^2 \omega/\partial s^2$  (and thus  $\partial^2 \omega/\partial \xi^2$ ) is not determined. It is easy to see this if we consider a special case of the model with risk neutral workers and linear labour demand function. In this case  $\partial^2 \omega/\partial s^2$  simplifies to

$$\frac{\epsilon_2 \left\{ g \left( g \left( f'' \, \epsilon_2 - \epsilon_1^2 \right) + 2 \, \epsilon_1 \, \epsilon_2^2 \right) - \epsilon_2^4 \right\}}{g \, \phi' \left( g \, \epsilon_1 - 3 \, \epsilon_2^2 \right)^2}$$

Note however, that we know that

$$\frac{\partial^2 \omega}{\partial s^2} = -\frac{\partial^2 \omega}{\partial \xi \partial s} \quad \text{and} \quad \frac{\partial^2 \omega}{\partial s^2} = \frac{\partial^2 \omega}{\partial \xi^2}$$
 (18)

because  $\xi$  and s enter all subexpressions of E[U] with opposite sign.

# In dieser Reihe sind zuletzt erschienen

# **Recently published**

No.	Author(s)	Title	Date
1/2004	Bauer, Th. K., Bender, St., Bonin, H.	Dismissal Protection and Worker Flows in Small Establishments	7/2004
2/2004	Achatz, J., Gartner, H., Glück, T.	Bonus oder Bias? Mechanismen geschlechts- spezifischer Entlohnung	7/2004
3/2004	Andrews, M., Schank, Th., Upward, R.	Practical estimation methods for linked employer-employee data	8/2004
4/2004	Brixy, U., Kohaut, S., Schnabel; C.	Do newly founded firms pay lower wages? First evidence from Germany	9/2004
5/2004	Kölling, A, Rässler, S.	Editing and multiply imputing German establishment panel data to estimate stochastic production frontier models	10/2004
6/2004	Stephan, G, Gerlach, K.	Collective Contracts, Wages and Wage Dispersion in a Multi-Level Model	10/2004
7/2004	Gartner, H. Stephan, G.	How Collective Contracts and Works Councils Reduce the Gender Wage Gap	12/2004
1/2005	Blien, U., Suedekum, J.	Local Economic Structure and Industry Development in Germany, 1993-2001	1/2005
2/2005	Brixy, U., Kohaut, S., Schnabel, C.	How fast do newly founded firms mature? Empirical analyses on job quality in start-ups	1/2005
3/2005	Lechner, M., Miquel, R., Wunsch, C.	Long-Run Effects of Public Sector Sponsored Training in West Germany	1/2005
4/2005	Hinz, Th., Gartner, H.	Lohnunterschiede zwischen Frauen und Männern in Branchen, Berufen und Betrieben	2/2005
5/2005	Gartner, H., Rässler, S.	Analyzing the Changing Gender Wage Gap based on Multiply Imputed Right Censored Wages	3/2005

6/2005	Alda, H., Bender, S., Gartner, H.	The linked employer-employee dataset of the IAB (LIAB)	3/2005
7/2005	Haas, A., Rothe, Th.	Labour market dynamics from a regional perspective The multi-account system	4/2005
8/2005	Caliendo, M., Hujer, R., Thomsen, S.L.	Identifying Effect Heterogeneity to Improve the Efficiency of Job Creation Schemes in Germany	4/2005
9/2005	Gerlach, K., Stephan, G.	Wage Distributions by Wage-Setting Regime	4/2005
10/2005	Gerlach, K., Stephan, G.	Individual Tenure and Collective Contracts	4/2005
11/2005	Blien, U., Hirschenauer, F.	Formula allocation: The regional allocation of budgetary funds for measures of active labour market policy in Germany	4/2005
12/2005	Alda, H., Allaart, P., Bellmann, L.	Churning and institutions – Dutch and German establishments compared with micro-level data	5/2005
13/2005	Caliendo, M., Hujer, R., Thomsen, St.	Individual Employment Effects of Job Creation Schemes in Germany with Respect to Sectoral Heterogeneity	5/2005
14/2005	Lechner, M.; Miquel, R., Wunsch, C.	The Curse and Blessing of Training the Unemployed in a Changing Economy - The Case of East Germany after Unification	6/2005
15/2005	Jensen, U.; Rässler, S.	Where have all the data gone? Stochastic production frontiers with multiply imputed German establishment data	7/2005
16/2005	Schnabel, C.; Zagelmeyer, S.; Kohaut, S.	Collective bargaining structure and ist determinants: An empirical analysis with British and German establishment data	8/2005
17/2005	Koch, S.; Stephan, G.; Walwei, U.	Workfare: Möglichkeiten und Grenzen	8/2005
18/2005	Alda, H.; Bellmann, L.; Gartner, H.	Wage Structure and Labour Mobility in the West German Private Sector 1993-2000	8/2005
19/2005	Eichhorst, W.; Konle-Seidl, R.	The Interaction of Labor Market Regulation and Labor Market Policies in Welfare State Reform	9/2005

20/2005	Gerlach, K.; Stephan, G.	Tarifverträge und betriebliche Entlohnungs- strukturen	11/2005
21/2005	Fitzenberger, B.; Speckes- ser, S.	Employment Effects of the Provision of Specific Professional Skills and Techniques in Germany	11/2005
22/2005	Ludsteck, J., Jacobebbing- haus, P.	Strike Activity and Centralisation in Wage Setting	12/2005
1/2006	Gerlach, K., Levine, D., Stephan, G., Struck, O.	The Acceptability of Layoffs and Pay Cuts: Comparing North America with Germany	1/2006

#### *Impressum*

**IAB**DiscussionPaper

No. 2 / 2006

#### Herausgeber

Institut für Arbeitsmarkt- und Berufsforschung der Bundesagentur für Arbeit Weddigenstr. 20-22 D-90478 Nürnberg

#### Redaktion

Regina Stoll, Jutta Palm-Nowak

#### **Technische Herstellung**

Jutta Sebald

#### Rechte

Nachdruck – auch auszugsweise – nur mit Genehmigung des IAB gestattet

#### Bezugsmöglichkeit

Volltext-Download dieses DiscussionPaper unter:

http://doku.iab.de/discussionpapers/2006/dp0206.pdf

#### IAB im Internet

http://www.iab.de

#### Rückfragen zum Inhalt an

Johannes Ludsteck, Tel. 0911/179-4810, oder e-Mail: johannes.ludsteck@iab.de